



**Technical Data** 

**Power Supply** 24Vac/dc +/-10% 50-60Hz

230Vac +/-10% 50-60Hz

**Power Consumption** 

Operating 6,0W for 24V 6,0W for 230V At the end stops 2,5W for 24V 2,5W for 230V

Wire sizing 10VA

**Angle of Rotation** 90° (95° mechanical)

**Torque** Min. 15Nm Spring min. 15Nm

**Protection Class** IP54 and II

Auxiliary Switch Rating 3A(1,5A)@ for 24V and 230Vac

**Direction of Rotation** Bidirectional (right/left)

**Angle of Rotation** 90°(95° mechanical)

**Shaft Dimension** Form Fit 12mm square

> (incl.adapter 8 /10mm square) 10mm minimum shaft length

**Running Time** 180sec

<25sec of spring back

**Noise Level** 62dB(A)

Motor max 50dB (A) Sprng max

**Usage Life** Min. 60'000 open-close operations

Inventory Temperature +70° as per 721-3-2

**Thermal Temp.Trip** >72°

Ambient Temperature: -20...+ 50°C

**Ambient Humidity:** 5...95%rH non-condensing

Weight 3,0 kg

**Maintenance** Maintenance free

**Standards** The actuators meet CE requirements

#### **Features**

- 15Nm torque to regulate dampers up to approx. 3,0m2
- 2 pcs auxiliary potential-free switches, fixed
- Manual Override by crank handle
- Anti-rotation bracket provided for stability
- Adjustable angle of rotation, mechanical endstops
- Simple Direct mounting by universal adapter
- Available with 1m cable connection
- **Energy saving at end stops**
- Thermal sensor when requested
- Hold safe position in case of high temperature

### **Short Description**

By using the mounting clamp the actuators can be direct couple mounted over the damper shaft

The compact size allows for easy installation where space is limited.

### Damper Size

When calculating the torque required to operate dampers, it is essential to take into account all the data supplied by the damper manufacturer concerning cross sectional area, design, mounting and air flow conditions.

The recommended damper size are guide values

### Usage

The RAF15 spring return damper actuator series are designed specially for Fire and Smoke application.

The RAF15 high quality damper actuators are developed for use with fire and smoke dampers.

The actuator motorized the damper or other devices when power on and spring back to it original position when power is cut off or trip by the thermal sensor.

When temperature reaches 72 degree the damper is closed.

The actuator can be controlled by a suitable handle.

Well-suited for applications with security dampers used as anit-freze, antismoke or for sealing in the hygienic-sanitary field.

### Ordering

RAF15 24D	Fire Smoke Actuator	10Nm	24Vac/dc
RAF15 230D	Fire Smoke Actuator	10Nm	230Vac

Fire Smoke Actuator 10Nm 24Vac/dc RAF15 24DTH

c/w Thermal Sensor

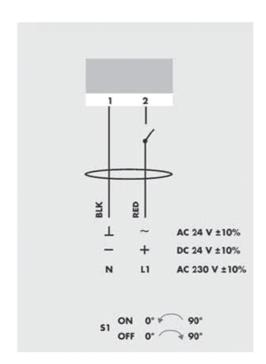
**RAF15 230DTH** Fire Smoke Actuator 10Nm 230Vac

c/w Thermal Sensor

S1=Yellow S2=Green

S3=Blue S4=Purple S5=Grey S6=White

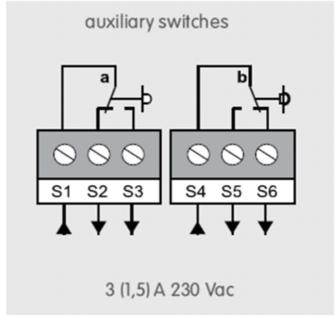


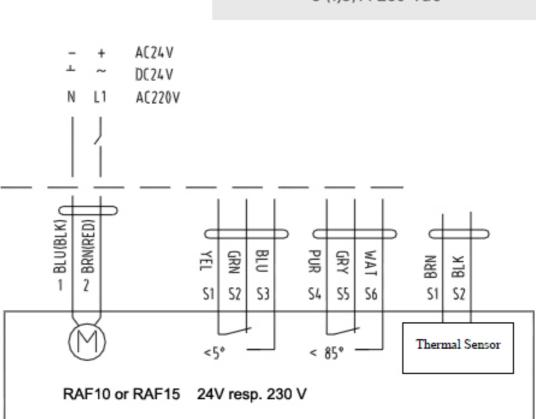


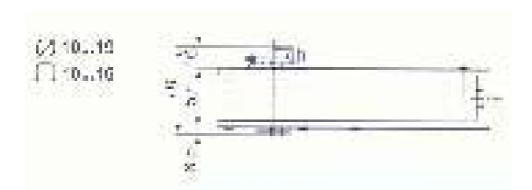
## Auxiliary switches setting

**15Nm** 

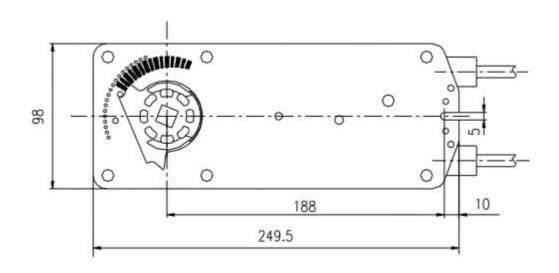
Factory setting: switch **a** fixed at 5°. switch **b** fixed at 85°. The switches are not adjustable







15Nm



## **15Nm**

#### Notice: manual operation instruction

Insert the hand handle into the hex hole, smoothly and slowly turn around the handle by clockwise (or counter clockwise) rotation, according to the diagram of the product label.

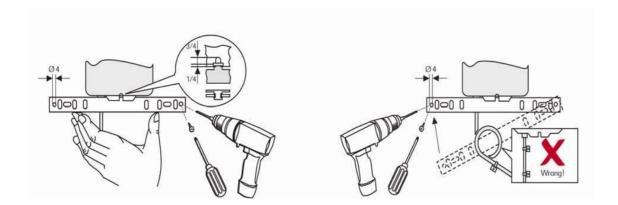
At the same time, the outputshaft will follow and turn by clockwise (or counter clockwise) rotation.

When the outputshaft moves to the required position, then turn the handle conversely by counter clockwise (or clockwise) with 90!, the outputshaft will be blocked.

Then turn slightly the handle by another clockwise (or counter clockwise), the outputshaft will move again.

### [Attention]:

Please do not operate manually when the actuator is speedly rebounding, otherwise it causes easily unlocking by manual or assembly damage.



# Thermal sensor

